# Planning a Virtual Summer College Application Bootcamp

Nitzya Cuevas-Macias, Peninsula Bridge Jenny Uribe, Cristo Rey San Jose Jesuit High School



## In the Chat

Who is in the room?

- CBO Counselor
- Public High School Counselor
- Private High School Counselor
- Independent Counselor
- College Rep
- Other

### In the Chat

Has anyone implemented a bootcamp before? Yes or No



### In the Chat

Enter "1" if you are you the ONLY college counselor at your high school? Enter "2" if you have an enormous caseload? Enter "3" if you work for a growing CBO? Enter "4" if you are a rep trying to increase applicants?



### Purpose and Context

**Need:** Across the country, every high school senior is feeling some degree of overwhelm and stress navigating their college application process, especially FGLI students.

**Intervention:** Summer bootcamps can support students in gaining a head start on their applications, and alleviate some degree of stress in the fall.

**Resource:** Hear from college access counselors who have designed bootcamp prep classes for FGLI students. Gain strategies to implement a program of your own.

## Summer College Application Bootcamp

Students: First-Generation Low-Income, Students

CBO + High School Approach

- Context
- Virtual Curriculum Overview
- Resources
- Planning + Follow Up



### **CBO** Context

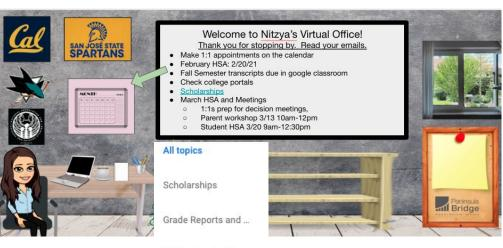
- College access and completion organization that supports underserved, highly-motivated middle school, high school and college students with a comprehensive, 12-year program model (5th grade through college)
  - Predominant first-generation, low income students
  - Mix of public high schools and independent high schools
- Two College Access Counselors currently supporting a 12th grade class of 45
- Meet with students outside of school hours plus one Saturday per month during academic year
- Bootcamp for rising Seniors to best utilize summer and less stress in fall

## Summer 2020 Rising Senior College Bootcamp

- Precovid: weeklong (5 half days) program
- Switched to weekly virtual programming (10 sessions) group workshops
  - plus makeups
  - Ranged from 1.5-2 hours per session
- Weekly 1:1s with smaller caseload
  - 1 hour each per student per week
- Staffing:
  - 1 College Access Counselor
  - 1 Academic Advisor: outreach and administrative support
  - 2 part time volunteer College Essay Specialists: support half of caseload with essays
- Use of Google Classroom for organization and student deliverables

## **Resources and Tools Used**

- Bitmoji Classroom
  - various links
  - announcements
  - resources
- Google Calendar Appointments
  - link with availability
- Google Classroom
- Remind (texting app)
- College Access Trackers



**College** Applications



Kick-off

### **Curriculum Overview**

#### <u>June</u>

- College Types, Application Cycle, Terminology
- Letters of Rec
- College Research
- Academic, Social, Financial Fit (incl.
   FAFSA4caster with parents)

#### <u>July</u>

- College Essays (introductions, brainstorm, draft)
  - UC
  - EOP
  - Common App
- Mock Admissions
- Activities and Awards

#### <u>August</u>

 Starting UC and Common App

## Learnings

#### Pros

- Virtual allowed for more 1:1 touch points over summer
  - led to better rapport with students in fall
  - more completed
- Weekly workshops allowed for deeper dive and building on knowledge
- FAFSA4Caster in summer with parents helped us plan for FinAid workshop in Fall
- Saved on budget

#### Cons

- Makeups were a lot
  - take into consideration:self-paced slides and recordings
- Busy summer
  - students like the weekly workshops, but recognized a lot of work

### Context

- Bootcamp: 5 consecutive days (3 sync, 2 async), 3.5 hours with breaks
- Private Jesuit High School in San Jose, CA
- ~125 Low-Income, First-Generation Students per Grade Level
- Subsidized Tuition (Donors/Foundations, Corporate Work Study Program, Family Contribution based on Income)
- College + Career Readiness Course Junior and Senior Year (protected time)

## Virtual Curriculum Overview

Monday		Tuesday	Wednesday		Thursday	Friday		
$\rightarrow$	EOP Presentation College Essays + Admissions	Office Hours: EOP Short-Answer Drafts	<b>→</b>	UC Personal Insight Questions Presentation	Office Hours: UC PIQ #4 Draft OR CommApp Personal Statement Outline	→ →	Virtual College Fair CRSJ Alumni	
<b>→</b>	College Essay Brainstorm		→	Common Application Personal Statement				
$\rightarrow$	College List Reveal			Presentation				



### Key Components

#### → Marketing

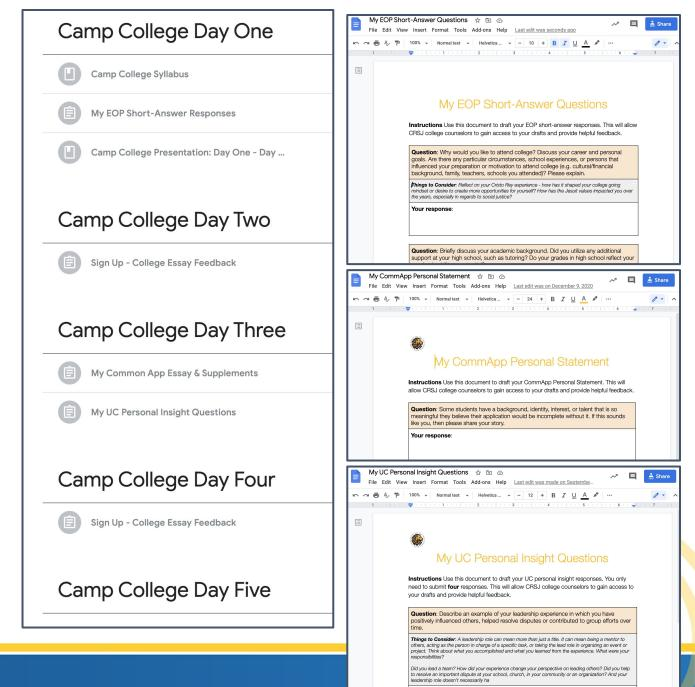
- Camp College Kit
- Newsletter Emails
- Flyers Mailed Home
- → Ice Breaker
  - Allows students to sign in, especially those who have slow wifi
  - Encourages participation
  - Activity connected to the lesson
- → Guest Speakers
  - College Admission Reps
  - Recently Graduated Seniors
  - College Students
- → Office Hours
  - Encourages students to drop-in for feedback on their drafts
  - Prevent zoom fatigue
  - Allows students to structure their own time

Week	Торіс	Guest Speakers	Homework			
Day 1 <mark>8:45 AM</mark>	Human Billboard Activity EOP Program + Essay Questions College Essays + Admissions College List + Research	Jesus Garcia-Valdez, Admissions, Academic & Outreach Coordinator, Sonoma State University	Complete Your Tree or Timeline Complete Your College Essay Brainstorm Web + Outline Write a first draft of your responses to the EOP Questions. Aim for 250 per response. Complete Parent and Student College Conversation			
Day 2 <mark>9:00 AM</mark>	Office Hours	CRSJ College Counselors	Document Read "The Struggle to Be First" Article and Answer Reading Questions			
Day 3 <mark>10:00 AM</mark>	Fiske Guide Activity UC Personal Insight Questions Presentation	Cuca Acosta, <i>Associate</i> Director, <b>UC Santa Barbara</b>	Write a first draft of your response to UC Personal Insight Question #4			
	Common Application Personal Statement	Brenna Denicola, Administrative Coordinator, <b>University of Richmond</b>	Create an outline for your Common Application Essay Read "First-Generation Students Unite" Article, Watch Accompanying Video and Answer Debrief Questions			
Day 4 <mark>9:00 AM</mark>	Office Hours	CRSJ College Counselors	Watch PBS Newshour Video: "How Faculty Mentors Can Help First-Generation Students Succeed" and Answer Debrief Questions			
Day 5 <mark>9:00 AM</mark>	College-wood Squares Activity College Fair CRSJ Alumni Panel Camp College is Done. Now What?	College Admission Counselors from Albion College, Brown University, Claremont McKenna College, College of the Holy Cross, Marquette University, Santa Clara University, UC Irvine, UC Merced, University of Redlands, and University of San Francisco. CRSJ Alumni Panel, Class of 2018 - 2020	All students are required to complete EOP questions by the end of summer. If you are UC eligible, then you are also required to complete your 4 UC PIQs by the end of summer. If you are applying to private schools, then you can choose to complete your personal statement, instead of UC PIQs by the end of summer.			



### Resource: Google Classroom

- → Requires a Google Suites account for students
- → Allows templates to be shared with students, and individualized copies are automatically created for each student.
- → Counselors have access to each college essay draft in order to track progress and provide essay feedback.



### Resource: Ice Breakers

- → Human Billboard Activity
- → Fiske Guide Activity
- → College-wood Squares




### Resource: Brainstorm Tools

**Reflection Templates:** 

- → Tree Activity
- → Life Line Activity

Guiding Questions:

- → What are the significant experiences (past, current, resolved, unresolved,etc) you've had that have shaped you to be who you are today?
- → Who's been there for you as you've pursued your goals?
- → What do you value most that's helped you keep focused on your goals?
- → What are your dreams?



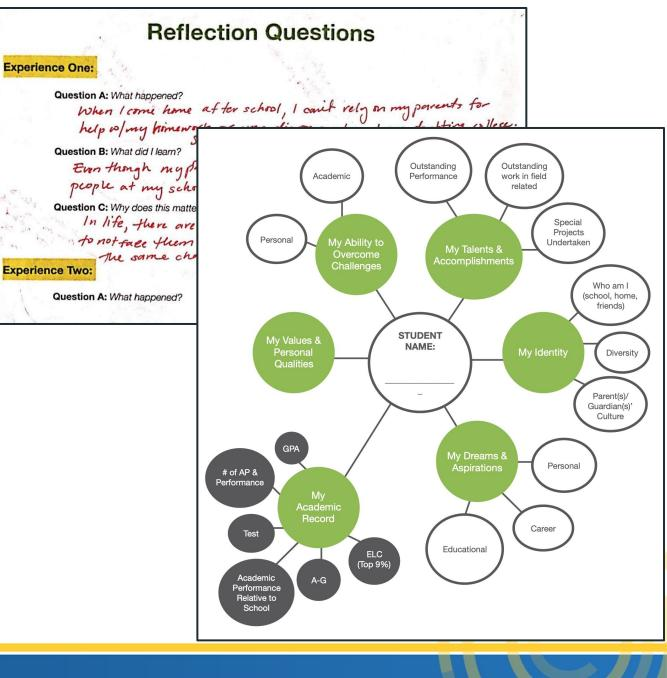
### Resource: Brainstorm Tools

Organizational Web:

➔ My Academic Record vs. Other Essay Components

**Outline Questions:** 

- → What happened?
- → What did I learn?
- → Why does this matter?





### Resource: Caseload Management Tool

#### **Student Contact Info**

- → Name + Email
- → Caseload Manager
- → Communication Skills

#### Admissions

- → GPA
- → Rigor
- → College Eligibility

#### **Financial Aid**

- → Tax Info
- → Cal Grant Eligibility
- → Application Status (FAFSA, CADAA, CSS)

#### Caseload Management Tool 🖄 🗈 🗠

File Edit View Insert Format Data Tools Add-ons Help Last edit was seconds ago

#### ヽ ~ 局 予 | 100% + | \$ % .0\_.00 123+ | Arial + | 10 + | B Z 용 <u>A</u> | み 田 田 - | 三・上・比・砂・ | co 田 画 ▼ + Σ・

• | fx |

udent																	-
dant			ADMISSIONS					IONS									
st	Student Last	<del>≂</del> Email	College <del>-</del> Counselor	Communic ▼ ation Skills 쿡	UC/CSU GPA ਵ	Cal Grant GPA	≂ # of AP/Honors <del>≂</del>		W GPA 📼	College Eligibility (10th -11th)	2019 Tax Return	Ŧ	2019 AGI \Xi	2019 Hhold Size	EFC (FAFSA4caster)		Ŧ
	1.		Uribe	Yellow -	1.00	1.00	1	1.8	1.83	CCC	Submitted	*	\$62,868	6	Not Required	✓ Cal Grant A & Cal Gra	ant E
	•		Uribe	Yellow -	2.68	2.63	1	2.5	2.56	CSU	Submitted	*	\$85,550	4	Not Required	- Cal Grant A	
			Uribe	Yellow -	3.64	3.50	2	3.39	3.48	CSU & UC	Submitted	-	\$16,108	5	Not Required	- Cal Grant A & Cal Gra	int
			Uribe	Red -	3.36	3.14	2	3.17	3.3	CSU & UC	Submitted	-	\$123,405	5	Recommended	- No Potential	
			Uribe	Green -	4.00	3.71	4	3.84	4.06	CSU UC & Private	Submitted	*	\$59,963	5	Not Required	- Cal Grant A & Cal Gra	int
			Uribe	Green -	4.27	3.93	4	3.97	4.19	CSU UC & Private	Submitted	Ŧ	\$78,904	4	Not Required	- Cal Grant A	
			Uribe	Yellow -	4.27	3.93	5	3.91	4.09	CSU UC & Private	Submitted	Ŧ	\$147,892	4	Recommended	<ul> <li>No Potential</li> </ul>	
			Uribe	Yellow -	4.09	3.93	1	3.97	4.1	CSU UC & Private	Didn't File	-				- Missing Data - Income	£
			Uribe	Red -	1.80	2.00	0	1.84	1.84	CCC	Submitted	*	\$35,728	5	Not Required	- Cal Grant A & Cal Gra	int
			Uribe	Yellow -	4.09	3.79	5	3.9	4.1	CSU UC & Private	Submitted	*	\$114,639	5	Recommended	- Cal Grant A	
			Uribe	Green -	4.27	3.93	4	3.93	4.1	CSU UC & Private	Submitted	*	\$54,844	4	Not Required	- Cal Grant A & Cal Gra	int
			Uribe	Green -	4.17	3.87	4	3.77	4	CSU UC & Private	Submitted	*	\$32,908	5	Not Required	✓ Cal Grant A & Cal Gra	int
			Uribe	Red -	2.07	2.13	1	2.13	2.16	CSU	Submitted	-	\$30,398	2	Not Required	- Cal Grant A & Cal Gra	int
			Uribe	Yellow -	3.83	3.53	5	3.55	3.74	CSU UC & Private	Submitted		\$33,011	3	Not Required	- Cal Grant A & Cal Gra	int
			Uribe	Yellow -	2.29	2.40	1	2.55	2.58	CSU	Submitted		\$98,848	5	Not Required	- Cal Grant A	
			Uribe	Yellow -	4.36	4.00	5	4	4.23	CSU UC & Private	Submitted		\$83,954	7	Not Required	- Cal Grant A	
			Uribe	Yellow -	3.92	3.67	4	3.68	3.87	CSU UC & Private	Submitted	*	\$31,467	2	Not Required	- Cal Grant A & Cal Gra	int
			Uribe	Green -	4.36	4.00	5	3.96	4.26	CSU UC & Private	Submitted	-	\$57,338	4	Not Required	- Cal Grant A & Cal Gra	int
			Uribe	Green -	2.62	2.64	2	2.52	2.58	CSU	Submitted	-	\$33,385	3	Not Required	- Cal Grant A & Cal Gra	int
			Uribe	Yellow -	2.82	2.79	1	2.76	2.79	CSU	Submitted	Ŧ	\$83,747	4	Not Required	- Cal Grant A	
			Uribe	Red 🔻	2.27	2.43	1	2.43	2.47	CSU	Didn't File					* Missing Data - Income	1
			Uribe	Green -	2.50	2.71	2	2.57	2.63	CSU	Submitted		\$86,732	6	Not Required	- Cal Grant A	
			Uribe	Green -	4.36	4.00	4	3.97	4.17	CSU UC & Private	Submitted		\$68,184	5	Not Required	- Cal Grant A	
			Uribe	Green -	4.36	4.00	5	4	4.19	CSU UC & Private	Submitted		\$79,791	5	Not Required	- Cal Grant A	
			Uribe	Yellow -	2.55	2.50	1	2.65	2.68	CSU	Submitted	*	\$28,069	3	Not Required	- Cal Grant A & Cal Gra	int
			Uribe	Green -	4.18	3.86	4	3.9	4.1	CSU UC & Private	Submitted	*	\$56,098	3	Not Required	- Cal Grant A	
			Uribe	Green -	4.09	3.86	3	3.87	4.03	CSU UC & Private	Submitted	-	\$37,425	3	Not Required	- Cal Grant A & Cal Gra	int
			Uribe	Yellow -	3.00	2.86	3	3.07	3.2	CSU & UC	Submitted	-	\$57,363	5	Not Required	- Cal Grant A & Cal Gra	int
			Uribe	Red	1.54	1.57	1	1.57	1.6	CCC	Not Submitte	• be				- Missing Data - Income	;
			Uribe	Yellow -	2.75	2.86	1	2.8	2.87	CSU	Submitted		\$113,903	5	Recommended	- Cal Grant A	

### Learnings

- → Loom Videos
- → Record Zoom Sessions (slow wifi)
- → Interactive tools (Kahoot, Jamboards, Nearpod)
- → Gather questions through Google Form
- → Wayfinder Document
- → Incorporate breaks



Let's connect!

Nitzya Cuevas-Macias, Peninsula Bridge <u>nitzya@peninsulabridge.org</u>

Jenny Uribe, Cristo Rey San Jose Jesuit High School jenny.uribe@cristoreysj.org

Let's exchange contact info: <u>https://forms.gle/KgGs4WRu3Cs89hmeA</u>

